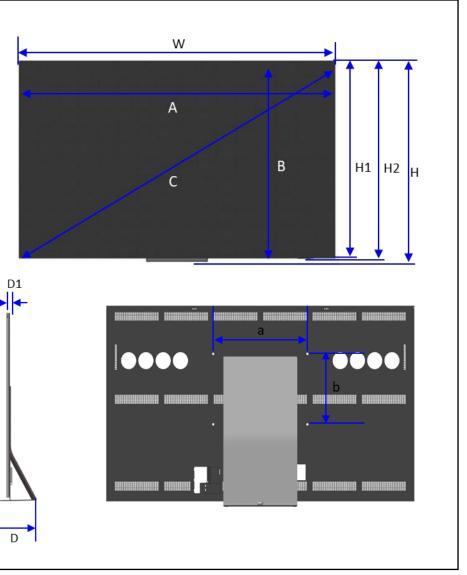


#### 114" Micro LED Set Dimensions

	114"			
SET(Without <mark>Optional</mark> Stand) (W * H2(H1) * D1)	2526.3*1434.2(1429.1)*24.9			
SET(With <mark>Optional</mark> Stand) (W * H * D)	2526.3*1459.1*410.6			
Front Opening Area (A * B * C)	2523.7*1426.5*2898.9			
Wall Mount (VESA) (a * b)	1000*800			
Packing Out (W * H * D)	2760*1776*770			
Net Weight (With stand) Kg	99.0 79.0 187.0			
Net Weight (Without stand) Kg				
Gross Weight Kg				



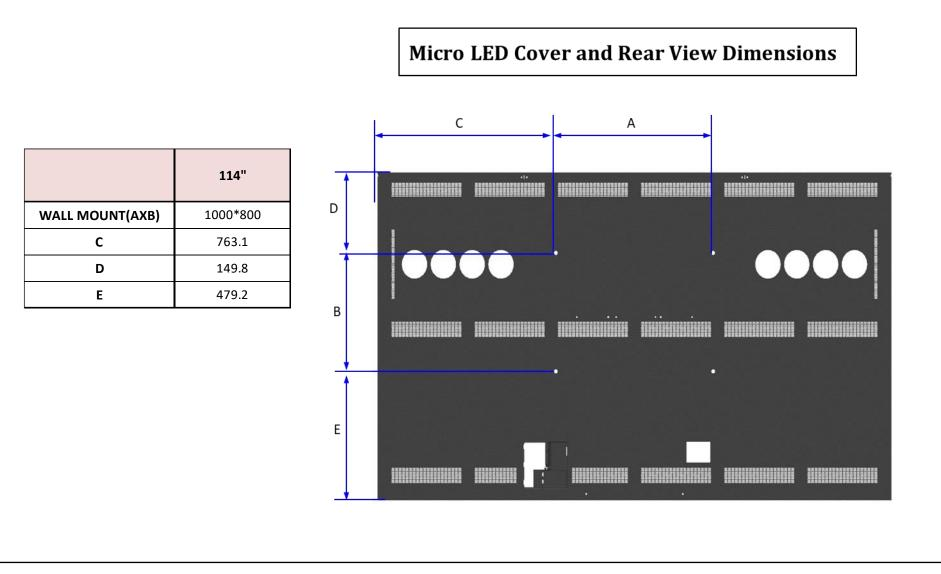
Height Type
H : Includes Rubber-Foot
H1 : Representative Dimension. Outermost dimension of Chassis-Front

3) H2 : Includes Logo

\*Last updated 11/13/23

**SAMSUNG** 



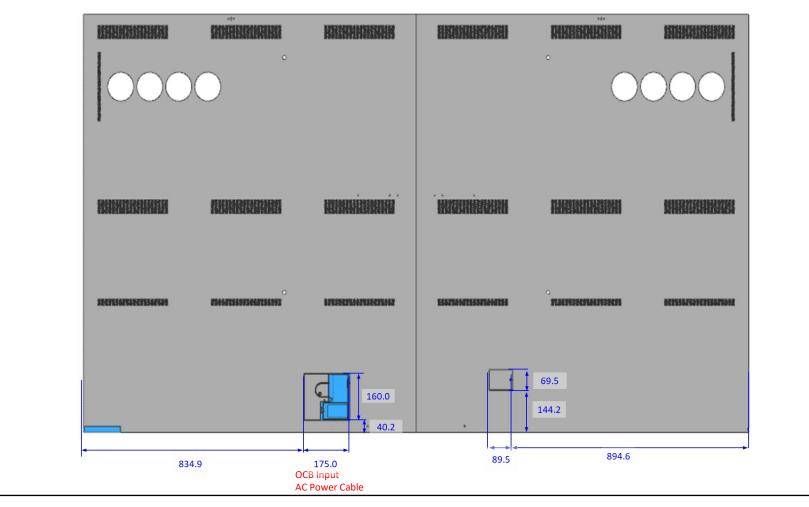


\*Last updated 11/13/23

**SAMSUNG** 



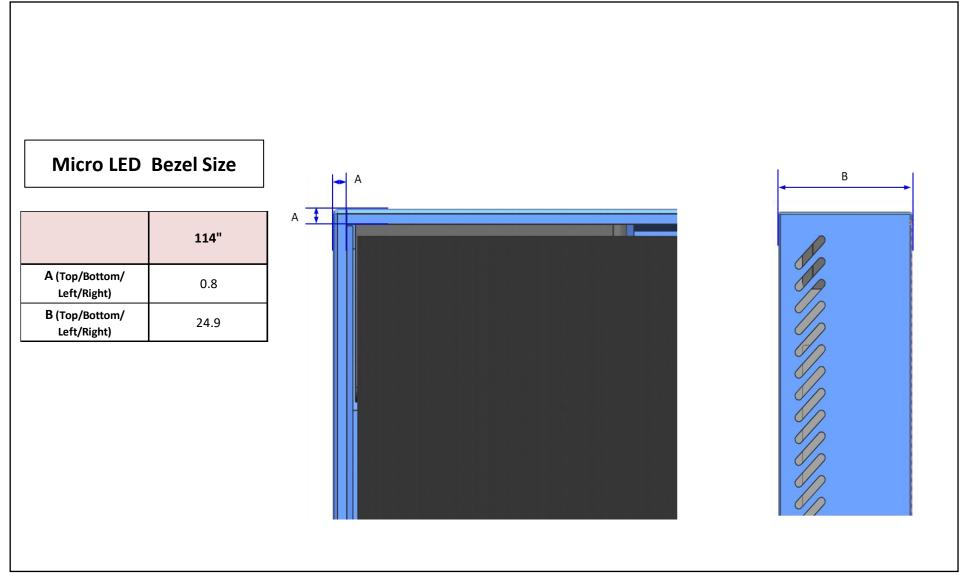
#### 114" Micro LED Cover and Rear-View Dimension



\*Last updated 11/13/23

**SAMSUNG** 



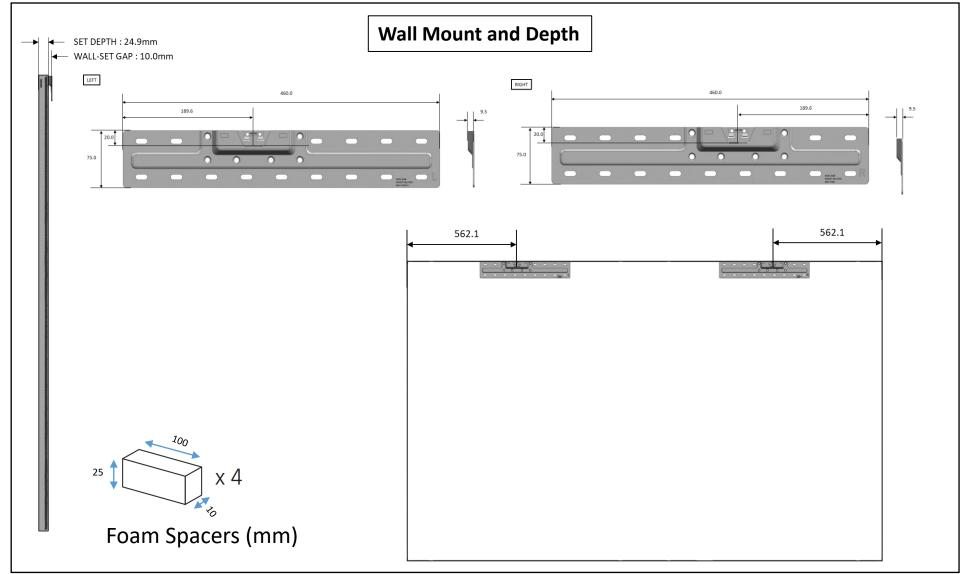


SAMSUNG IS NOT RESPONSIBLE FOR INACCURACIES. FOR CRITICAL INSTALLATIONS, IT IS STRONGLY RECOMMENDED TO CONFIRM ALL MEASUREMENTS BY USING AN ACTUAL SAMPLE MODEL INTENDED FOR A SPECIFIC INSTALLATION.

\*Last updated 11/13/23

**SAMSUNG** 



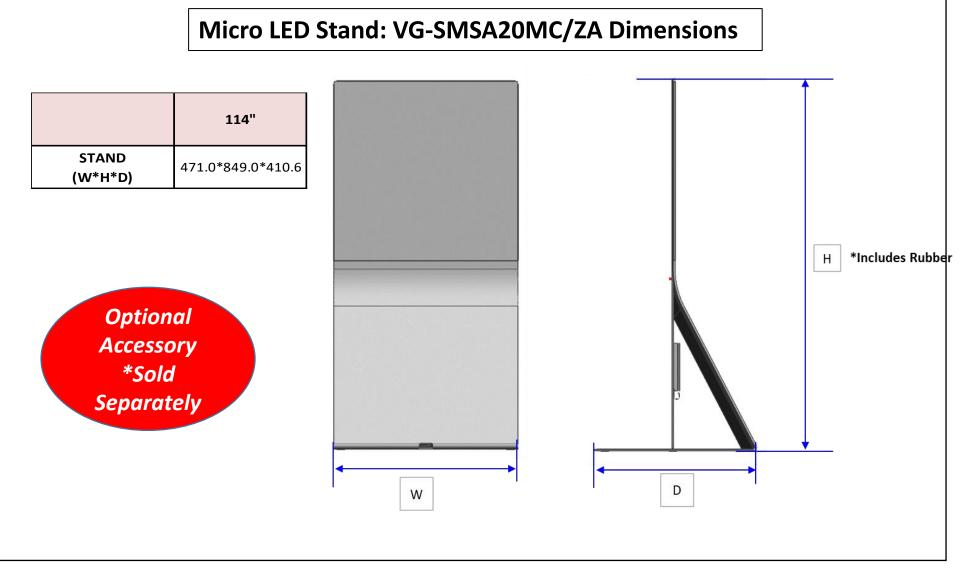


SAMSUNG IS NOT RESPONSIBLE FOR INACCURACIES. FOR CRITICAL INSTALLATIONS, IT IS STRONGLY RECOMMENDED TO CONFIRM ALL MEASUREMENTS BY USING AN ACTUAL SAMPLE MODEL INTENDED FOR A SPECIFIC INSTALLATION.

\*Last updated 11/13/23

**SAMSUNG** 

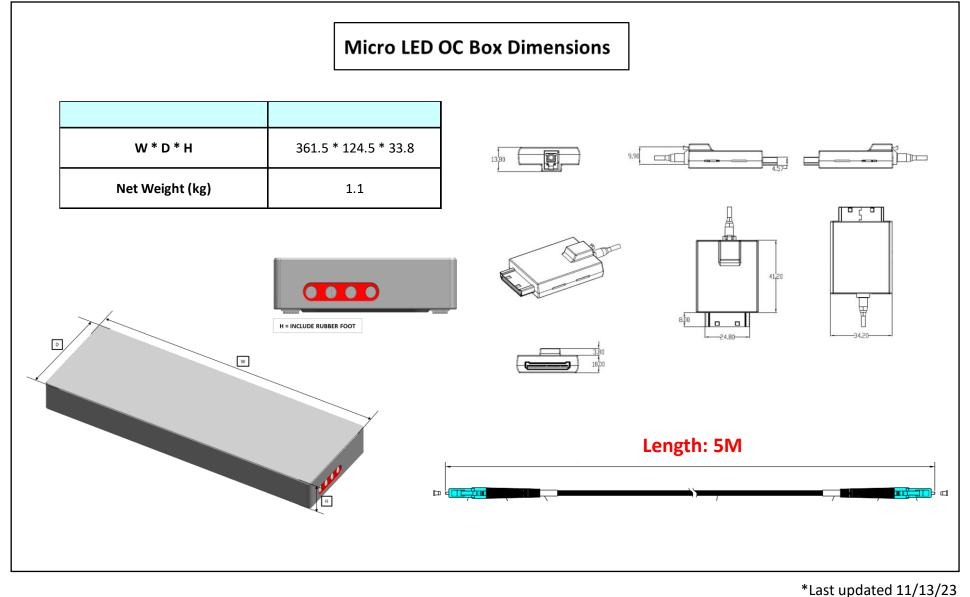




\*Last updated 11/13/23

SAMSUNG

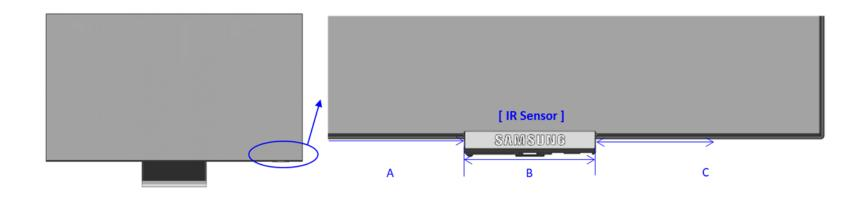




**SAMSUNG** 



## **Micro LED IR Sensor Location**



	Product	Series In	lucele	ltom	Sensor		DIMENSION		
			Inch	ltem	Position	А	В	С	
	Micro LED	MS1C	114	MNA114MS1C	Right	2448.7	24.7	53	

\*Last updated 11/13/23

**SAMSUNG**