



# FABRIC CATALOG Style Innovation Automation

# **Upgrade Your Fabric Book**

Access the portal or speak to your PowerShades territory sales manager to order your brand new fabric book with many functional and aesthetic upgrades. Packed with a wider selection of beautiful fabrics and with larger swatches to gain confidence in picking the perfect fabrics.



# **Fabric Legend**

## **SOLAR FABRICS**

Coulisse - Screen Essential

Mermet - E Screen

Phifer - SheerWeave 2500, 2410, 2390, 2360

## **ECO FRIENDLY FABRICS**

Phifer - SheerWeave 4400, 4000, 4100

### **EXTERIOR FABRICS**

Phifer - SheerWeave 2000

Phifer - SheerWeave 2100

Phifer - Suntex 90

Phifer - Suntex 95

Phifer - Tuffscreen

## **DECORATIVE FABRICS**

## **BLACKOUT FABRICS**

Coulisse - Durban Coulisse - Mombassa

Mermet - Avila Daylight

Mermet - Verona Daylight

Phifer - SheerWeave 7250R

Phifer - SheerWeave 7450

Turnils - Anno

Turnils - Fury

Turnils - LinenWeave

Turnils - Lylith

Turnils - Malacca

Coulisse - Hampton

Coulisse - Mexico

Coulisse - Mombassa

Coulisse - Munich

Coulisse - Santiago

Mermet - Avila Twilight

Mermet - Verona Twilight

Phifer - SheerWeave 7200R

Phifer - SheerWeave 7400

Turnils - Malacca









# **Solar Fabrics**

Solar fabrics provide a balance of light control, glare control, and UV protection while maintaining the users connection with the outside world. An ideal solution for both residential and commercial spaces. This collection features a wide range of colors, weave textures, and opennsess factors to compliment any decor.



# **Screen Essential**

## 1% 3% 5% 10%





Charcoal Dark Bronze





### STYLE:

Solar

 OPENNESS FACTOR:

 3001 = 1%
 3003 = 3%
 3005 = 5%
 3010 = 10%

COMPOSITION:

70% PVC, 30% PES

UV BLOCKAGE:

1% = Approx. 99% | 3% = Approx. 97% | 5% = Approx. 95% | 10% = Approx. 90%

### WEIGHT:

1% = 14.60z. | 3% = 13.86 oz. | 5% = 12.09 oz. | 10% = 10.03 oz.

**THICKNESS: 1%** = 0.026 in. | **3%** = 0.022 in. | **5%** = 0.021 in. | **10%** = 0.019 in.

**WIDTH:** 1% = 118 in. | **3**% = 118 in. | **5**% = 118 in. | **10**% = 118 in.

**FIRE CLASSIFICATION:** DIN 4102, CLASS B1 NFPA 701 UNE - EN 13773:2003 Class 1



# **E** Screen

## 1% 3% 5% 10%



Charcoal/Grey-stone

Charcoal/Grey

Charcoal/Charcoal



### STYLE:

Solar

 OPENNESS FACTOR:

 7501 = 1%
 7503 = 3%
 7505 = 5%
 7510 = 10%

### **COMPOSITION:**

36% GRP, 64% VINYL

UV BLOCKAGE:

1% = Approx. 99% | 3% = Approx. 97% | 5% = Approx. 95% | 10% = Approx. 90%

### WEIGHT:

1% = 13.3 oz. | 3% = 11.6 oz. | 5% = 10.7 oz. | 10% = 10.03 oz.

THICKNESS:

1% = 0.020 in. | 3% = 0.017 in. | 5% = 0.016 in. | 10% = 0.020 in.

WIDTH: 1% = 122 in. | **3%** = 122 in. | **5%** = 122 in. | **10%** = 122 in.

FIRE CLASSIFICATION: NFPA 701 CAN/ULC-S109-03




### **Price Group:** 1% = 5 | 3% = 4 | 5% = 3 | 10% = 3

# SheerWeave 2500, 2410, 2390, 2360



## 1% 3% 5% 10%



Charcoal/Chestnut



Pearl/Grey

### STYLE:

Solar

 OPENNESS FACTOR:

 2500 = 1%
 2410 = 3%
 2390 = 5%
 2360 = 10%

**COMPOSITION:** 

37% GRP, 63% VINYL

UV BLOCKAGE: 1% = Approx. 99% | 3% = Approx. 97% | 5% = Approx. 95% | 10% = Approx. 90%

### WEIGHT:

1% = 16.2 oz. | 3% = 14.1 oz. | 5% = 11.8 oz. | 10% = 10.04 oz.

THICKNESS:

1% = 0.024 in. | 3% = 0.020 in. | 5% = 0.017 in. | 10% = 0.019 in.

WIDTH: 1% = 126 in. | **3%** = 126 in. | **5%** = 126 in. | **10%** = 126 in.

FIRE CLASSIFICATION: NFPA 701 NFPA 101


CAN/ULC-S109



### **Price Group:** 1% = 5 | 3% = 4 | 5% = 4 | 10% = 3

# **Eco Friendly Fabrics**


Maintain the performance and feel of our high-quality shading solutions with a renewable alternative. Eco friendly fabrics are developed with sustainable materials that provide a reduction in greenhouse gas while preserving the benefits and luxury of traditional fabrics.



# SheerWeave 4400, 4000, 4100



3% 5% 10%





Eco Greystone

Eco Pewter

Eco Ash

Eco Tobacco



Charcoal/Alpaca

### STYLE:

Solar/Eco

**OPENNESS FACTOR:** 4400 = 3% 4000 = 5% 4100 = 10%

**COMPOSITION:** 

25% PES, 75% VINYL

UV BLOCKAGE:

**3%** = Approx. 97% | **5%** = Approx. 95% | **10%** = Approx. 90%

WEIGHT:

**3%** = 19.9 oz. | **5%** = 18.0 oz. | **10%** = 16.7 oz.

**THICKNESS: 3%** = 0.034 in. | **5%** = 0.032 in. | **10%** = 0.032 in.

**WIDTH: 3%** = 126 in. | **5%** = 126 in. | **10%** = 98 in.

FIRE CLASSIFICATION:

NFPA 701 NFPA 101



**Price Group:** 

# **Decorative Fabrics**

Decorative fabrics are a luxurious way to blend the traditional operation and clean look of a roller shade with the beauty of various colors and unique designs. Accent any room with elegant light filtering capabilities. This collection holds an assortment of stylish fabrics and soft textures that are sure to bring out the best of any space.



# Durban

## Light Filtering



Grain





Charcoal

### STYLE:

Decorative

OPENNESS FACTOR:

coulisse

Light Filtering

**COMPOSITION:** 

100% PES

WEIGHT:

7.32 oz.

THICKNESS:

0.024 in.

WIDTH:

110 in.





Mist

# Mombassa

## Light Filtering



Snow



Sand





Dust



Ink



Ash

### STYLE:

Decorative

OPENNESS FACTOR: Light Filtering

COMPOSITION:

100% PES

WEIGHT:

5.9 oz.

THICKNESS:

0.013 in.

### WIDTH:

118 in.





Grain



# Avila Daylight

<]%





Canvas

Linen

White





Chalk

Frost



### STYLE:

Decorative

**OPENNESS FACTOR:** 

<1%

**COMPOSITION:** 

100% PES

WEIGHT:

6.2 oz.

THICKNESS:

0.012 in.

### WIDTH:

118 in.

FIRE CLASSIFICATION:

ATSM E84 (Class A)



# Verona Daylight

## <1%



Eclipse



Calypso



Stardust





Hydra

Nova



Orion





### STYLE:

Decorative

**OPENNESS FACTOR:** 

<1%

**COMPOSITION:** 

100% PES

WEIGHT:

5.9 oz.

THICKNESS:

0.021 in.

WIDTH:

118 in.

FIRE CLASSIFICATION:

NFPA 701

CAN/ULC-s109-03



# SheerWeave 7250R

## Light Filtering



Swan







Sail

Chrome



Chiffon



Earl Grey



Blazer



Raven



### STYLE:

Decorative

**OPENNESS FACTOR:** Light Filtering

**COMPOSITION:** 

100% PES

WEIGHT:

6.19 oz.

THICKNESS:

0.018 in.

### WIDTH:

118 in.

FIRE CLASSIFICATION:

NFPA 101 (Class A)



# SheerWeave 7450

## Light Filtering



Cotton





Parchment

Sesame



Pebble



Shale







Spice





### STYLE:

Decorative

OPENNESS FACTOR: Light Filtering

COMPOSITION:

100% PES

WEIGHT:

6.19 oz.

THICKNESS:

0.0118 in.

### WIDTH:

118 in.

FIRE CLASSIFICATION:

NFPA 101 (Class A)



# Anno

## Light Filtering



Cloud



Fog



Ocean

### STYLE:

Decorative

OPENNESS FACTOR: Light Filtering

COMPOSITION:

100% PES

WEIGHT:

2.24 oz.

THICKNESS:

0.013 in.

WIDTH:

102 in.



TURNILS®

# Fury

## Light Filtering



White





Off-White



Nutmeg





Dark Gray

### Brown

### STYLE:

Decorative

**OPENNESS FACTOR:** Light Filtering

**COMPOSITION:** 

100% Trevira CS

WEIGHT:

2.95 oz.

THICKNESS:

0.013 in.

WIDTH:

118 in.

FIRE CLASSIFICATION:

NFPA 701-10



# **TURNILS**®

# Linenweave

## Translucent



Flax



Iron



### STYLE:

Decorative

**OPENNESS FACTOR:** 

Translucent

**COMPOSITION:** 

89% PES, 11% Linen

WEIGHT:

6.49 oz.

THICKNESS:

0.015 in.

WIDTH:

94 in.



# Lylith

## Translucent



Nutmeg





Shadow

### STYLE:

Decorative

**OPENNESS FACTOR:** 

Transparent

**COMPOSITION:** 

100% PES

WEIGHT:

8.41 oz.

THICKNESS:

0.026 in.

WIDTH:

110 in.



# Malacca

## Translucent



Light Coffee





Sunset

# **TURNILS**<sup>®</sup>

### STYLE:

Decorative

**OPENNESS FACTOR:** 

Translucent

**COMPOSITION:** 

100% PES

WEIGHT:

11.06 oz.

THICKNESS:

0.02 in.

WIDTH:

94 in.




Grey



# **Blackout Fabrics**

Blackout fabrics provide excellent solar heat reduction and UV protection, leading to sufficient energy savings. Gain the ultimate experience in privacy for your residential or commercial space while maintaining a clean designer look. Achieve complete blackout with light-blocking upgrades such as side and sill channels.



# Hampton

## Blackout



White





Sand

Off White



Beige

Anthracite





Blackout

**OPENNESS FACTOR:** 

0%

COMPOSITION:

100% PES

WEIGHT:

11.7 oz.

THICKNESS:

0.024 in.

### WIDTH:

110 in.



coulisse

# Mexico

## Blackout



Sand





Slate



Blackout

**OPENNESS FACTOR:** 

0%

**COMPOSITION:** 

100% PES

WEIGHT:

13.27 oz.

THICKNESS:

0.02 in.

### WIDTH:

110 in.

FIRE CLASSIFICATIONS:

NFPA 701

DIN 4102





# Mombassa

## Blackout



Snow



Sand





Dust



Ink



### STYLE:

Blackout

**OPENNESS FACTOR:** 

0%

COMPOSITION:

100% PES

WEIGHT:

11.8 oz.

THICKNESS:

0.022 in.

### WIDTH:

118 in.



Grain



# Munich

## Blackout







Limestone





Clay





Bleached Sand

## STYLE:

Blackout

**OPENNESS FACTOR:** 

0%

**COMPOSITION:** 

100% PES

WEIGHT:

8.55 oz.

THICKNESS:

0.016 in.

### WIDTH:

118 in.



SEAMABLE



# Santiago

## Blackout





Bright White





Chocolate



Gardenia



Sand

Raven

Black



### STYLE:

Blackout

**OPENNESS FACTOR:** 

0%

\_\_\_\_

COMPOSITION:

100% PES

WEIGHT:

12.39 oz.

THICKNESS:

0.024 in.

### WIDTH:

110 in.

FIRE CLASSIFICATION:

DIN 4102 (Class B1)






Price Group: 5

# Avila Twilight

## Blackout







Ash



Pewter



Graphite

Frost



Black



### STYLE:

Blackout

**OPENNESS FACTOR:** 

0%

**COMPOSITION:** 38% PES, 62% Acrylic

WEIGHT:

12.24 oz.

THICKNESS:

0.018 in.

### WIDTH:

118 in.



# Verona Twilight

## Blackout



Eclipse



Calypso





Stardust





Nova





Orion



### STYLE:

Blackout

**OPENNESS FACTOR:** 

0%

**COMPOSITION:** 

50% PES, 50% Acrylic

WEIGHT:

11.65 oz.

THICKNESS:

0.024 in.

### WIDTH:

118 in.

FIRE CLASSIFICATION:

NFPA 701 CAN/ULC -s109-03



# SheerWeave 7200R

## Blackout



Swan



Oyster





Chiffon





Earl Grey

Chrome

Sail



Blazer





### STYLE:

Blackout

**OPENNESS FACTOR:** 

0%

**COMPOSITION:** 

100% PES

WEIGHT:

11.06 oz.

THICKNESS:

0.022 in.

### WIDTH:

118 in.

FIRE CLASSIFICATION:

NFPA 101 (Class B)



Price Group: 5

# SheerWeave 7400

## Blackout



Cotton



Parchment



Sesame




Pebble



Shale





Spice





### STYLE:

Blackout

**OPENNESS FACTOR:** 

0%

COMPOSITION:

100% PES

WEIGHT:

12.53 oz.

THICKNESS:

0.029 in.

### WIDTH:

118 in.

FIRE CLASSIFICATION:

NFPA 701



# Malacca

## Blackout



Light Coffee





### STYLE:

Blackout

**OPENNESS FACTOR:** 

0%

**COMPOSITION:** 

100% PES

Grey



14 oz.

THICKNESS:

0.031 in.

WIDTH:

94 in.



# **Exterior Fabrics**

Exterior shades and screens allow you to extend the usable season of your outdoor space by moderating temperatures while keeping the pests away. Enhance privacy and protect expensive outdoor furnature from weather and harmful UV rays.



# SheerWeave 2000, 2100

5% 10%



Charcoal





# PHIFER

STYLE:

Exterior

**OPENNESS FACTOR: 2000** = 5% **2100** = 10%

**COMPOSITION:** 37% GRP, 63% Vinyl

WEIGHT: **5%** = 14.4 oz. | **10%** = 12.9 oz.

THICKNESS: **5%** = 0.021 in. | **10%** = 0.021 in.

WIDTH:

**5%** = 126 in. | **10%** = 98 in.

FIRE CLASSIFICATION:

NFPA 701 NFPA 101 (Class A) CAN/CGSB2-4.162-M80




White Bone

# SunTex 90

## 10%



Black



Dark Bronze



Brown

## 

Stucco

### STYLE:

Exterior

**OPENNESS FACTOR:** 

10%

**COMPOSITION:** 

31% PES, 69% Vinyl

WEIGHT:

17.2 oz.

THICKNESS:

0.039 in.

### WIDTH:

120 in.

FIRE CLASSIFICATION:

NFPA 701





# SunTex 95

5%





Black





Mocha

### STYLE:

Exterior

**OPENNESS FACTOR:** 

5%

\_

**COMPOSITION:** 

28% PES, 72% Vinyl

WEIGHT:

15.1 oz.

THICKNESS:

0.029 in.

### WIDTH:

126 in.


FIRE CLASSIFICATION:

NFPA 101 (Class A)



## TuffScreen

45%





### STYLE:

Exterior

**OPENNESS FACTOR:** 

45%

### **COMPOSITION:**

Vinyl-coated PES

### WIDTH:

132 in.



Black